







### PARTNERSHIP FOR CLEAN INDOOR AIR

# Test Results of Cook Stove Performance

Webinar: January 12, 2012

To hear audio, you **must** call-into one of the numbers below:

United States and Canada: (866) 900-8984

International: +1 (706) 679-4304

Please reference Conference ID:41292941

\*Audio does not play through the computer\*

# Today's Speakers

- Brenda Doroski, U.S. Environmental Protection Agency
- Nordica MacCarty, Aprovecho Research Center
- Dean Still, Aprovecho Research Center

To hear audio, you **must** call-into one of the numbers below:

United States and Canada: (866) 900-8984

International: +1 (706) 679-4304

Please reference Conference ID:41292941

\*Audio does not play through the computer\*

# Purpose of Webinar

- 1. Share the test results of household cook stoves and fuels in the Aprovecho laboratory.
- 2. Equip Partners with insights on the impact of stove design features on performance to apply to their own stove program.
- 3. Increase understanding and knowledge of test methods among Partner organizations.
- 4. Motivate and equip additional Partners to evaluate

the performance of their stove.

To hear audio, you **must** call-into one of the numbers below:

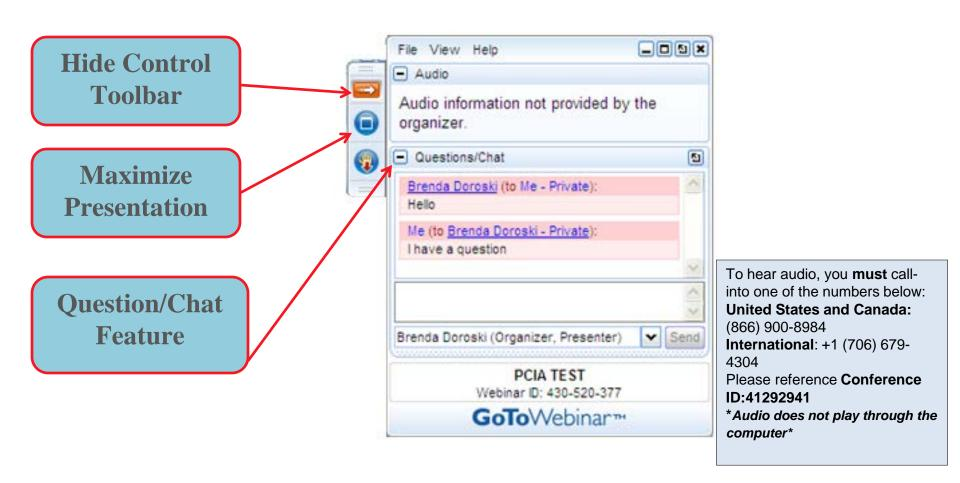
United States and Canada: (866) 900-8984

International: +1 (706) 679-4304

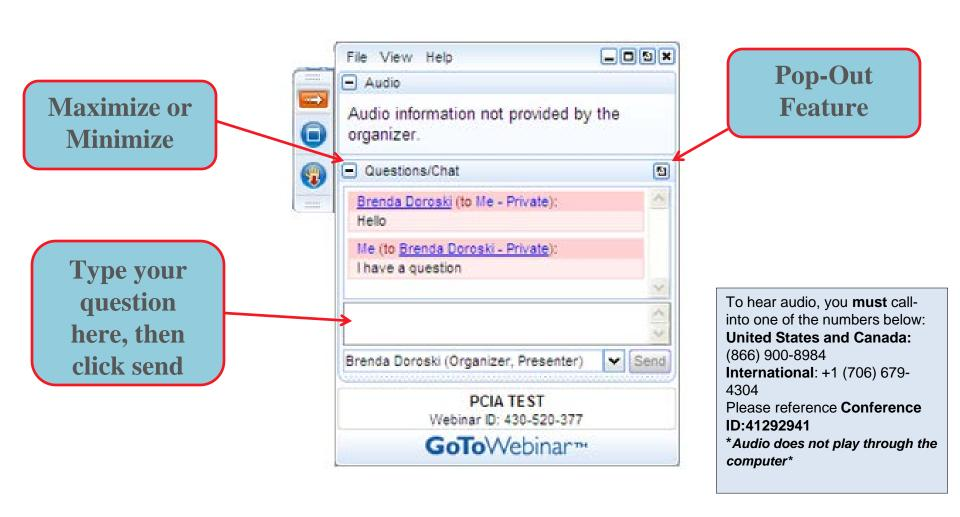
Please reference Conference ID:41292941

\*Audio does not play through the computer\*

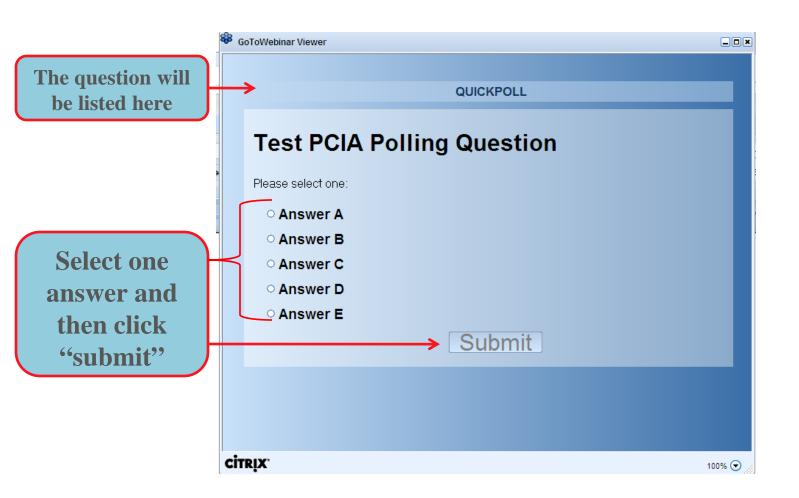
### Using the Webinar Technology



### Using the Webinar Technology

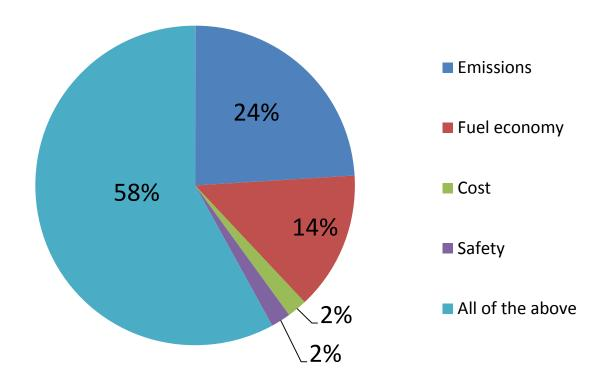


### **Using the Webinar Polling Technology**



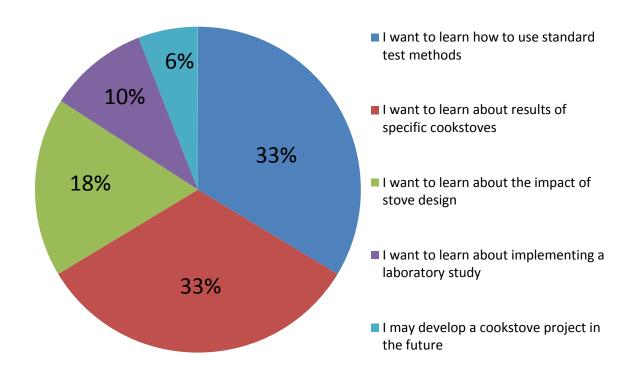
# **Audience Snapshot**

Which of the testing results to be presented in this webinar are you most interested in?



# Audience Snapshot

Please explain your reasons for attending this webinar.



# Agenda

- PCIA Stove Performance Resources
- Overview of laboratory cook stove study
- Goals for implementing a laboratory study of stove performance
  - Results and uses
  - Surprises and biggest challenges
- Interact/Q&A with the presenters

### **Stove Performance Testing Protocols**

Water Boiling Test (WBT):

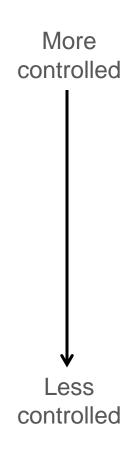
Tests stove performance to boil and simmer water.

Tool for evaluating stove design as well as comparing different stoves using a common protocol.

- Controlled Cooking Test (CCT):
  - Tests stove performance preparing common foods cooked by local people in a controlled setting. Designed to assess the performance of the improved stove relative to what it is primarily meant to replace.
- Kitchen Performance Test (KPT):
  - Tests stove performance in real-world settings.

    Directly measures daily household fuel consumption.

Protocols online at <a href="http://www.pciaonline.org/testing">http://www.pciaonline.org/testing</a>



### Polling Question

If you currently have an improved cookstove program, have you tested the cook stoves you are promoting?

- Yes, using the WBT
- Yes, using another testing protocol (CCT, KPT, other)
- No
- I do not currently have an improved cookstove program

### Polling Question

What stove performance test protocols have you used?

- WBT
- CCT
- KPT
- Other
- N/A

# PCIA Webinar/Workshop Resources

- Stove Test Results Webinars:
  - Impacts of Household Fuel Consumption for Biomass Stove Programs in India, Nepal and Peru
  - EPA Lab Test Results for Household Cook Stoves
  - Monitoring Fuel Use with the Kitchen Performance Test
- Stove Design and Performance Workshops:
  - Rwanda, Laos, Bangladesh
  - Philippines, Burkina Faso, Indonesia

http://www.pciaonline.org/proceedings

### Other PCIA Resources

- Test Results of Cook Stove Performance
- Solid Fuel Household Cook Stoves:
   Characterization of Performance and Emissions
- Design Principles for Wood Burning Cookstoves (revised June 2006)
- PCIA Bulletin Issue 21 Stove Testing Protocols,
   Facilities and Standards Development

http://www.pciaonline.org/resources

### Questions to Consider

- How satisfied are you with your organization's ability to measure the performance of the stoves that you promote?
- How satisfied are you with your stove's overall performance?
- What ideas do you have for using stove testing results to improve your stove's performance?

# Study Introduction

- Testing of 50+ cookstove designs for efficiency and emissions was conducted from 2003-2010 at the Aprovecho Research Center in Cottage Grove, Oregon.
- The Water Boiling Test was used with:
  - An emissions collection hood and real-time emission measurement, AND
  - A test kitchen with IAP measurements
- Results are presented in two documents:
  - Test Results of Cook stove Performance
    - Found at <a href="http://pciaonline.org/files/Test-Results-Cookstove-Performance.pdf">http://pciaonline.org/files/Test-Results-Cookstove-Performance.pdf</a>
  - Fuel use and emissions performance of fifty cooking stoves in the laboratory and related benchmarks of performance
    - Published in Energy for Sustainable Development 14 (2010) 161–171
    - Previous email included temporary link for participants

# **Study Goals**

- Investigate Heat Transfer and Combustion Efficiency of different stove designs
- Understand design factors that lead to improved efficiency
- Compare designs from different regions operating under the same conditions
- Observe how/when/where/why emissions are produced
- Use of WBT as an iterative design process tool

### **Stoves Tested**

#### Wood-burning stoves without chimneys



3 Stone Fire



Ghana Wood



20L Can Rocket



Mud/Sawdust



VITA Stove

#### Wood-burning stoves with chimneys



Justa Stove



Uganda 2-pot



Patsari Prototype



Onil Stove



Ecostove

### **Stoves Tested**

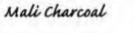
#### Wood-burning stoves with electric fans





#### Charcoal stoves







#### Liquid-fuel stoves





Alcohol - Clean Cook



#### Solar cooker



# Polling Question

What type of stove/fuel does your organization promote?

- Biomass stove (e.g., wood, charcoal, briquette)
- Coal stove
- Liquid or gas fuel stove (e.g., ethanol, kerosene, LPG)
- Solar
- Other

### **Laboratory Test Parameters**

- Fuel: Kiln-Dried Douglas Fir
  - monitored moisture content between 6-15%
  - 1X1.5X30 cm sticks
- Water: 5 Liters in the International Standard Testing Pot
  - 7-Liter capacity, 20-cm diameter, flat bottom, no lid
- Careful, consistent, constant tending to allow each stove to perform at its best
- Each stove was tested 9 times: 3 times for fuel use only, 3 times under the hood, and 3 times in the test kitchen

### Test Method

- Used the WBT (Water Boiling Test), available
   at: www.pciaonline.org/testing
  - This study used the 2003 version
  - Minor consensus-based revisions over the past few years have led to the current Version 4.0
- Measured emissions during each phase of WBT protocol (cold start, hot start, simmer)
  - Kitchen tests were a shortened WBT, with hot start omitted and simmer shortened to 30 minutes
  - Griddle stoves were tested using 2 pots of water on the griddle, which is not the intended use of the griddle, but does indicate heat transfer

# **Emissions Testing Method**

#### Direct/Hood Method

- All emissions collected under hood and measured in real-time using:
  - Nephelometer for PM
  - City CO sensor
  - Telaire CO<sub>2</sub> sensor
  - Enerac 2000E

#### Indirect/Kitchen Method

- Stove operated in a test kitchen with consistent ventilation while monitoring air concentrations using:
  - HOBO CO monitors
  - Buck gravimetric pump and filter system for PM

# **Emissions Testing Equipment**

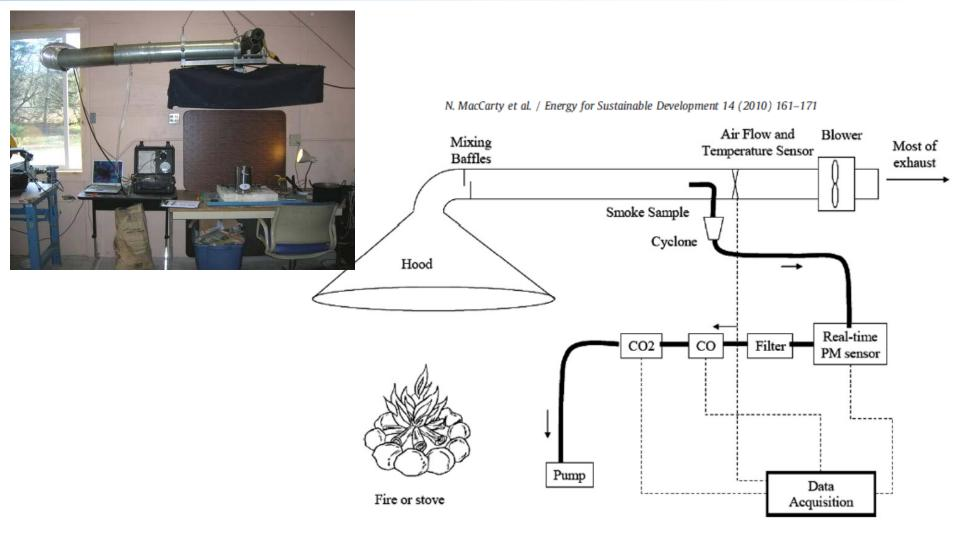


Fig. 1. Emissions measurement schematic (Source: ETHOS Technical Committee, 2009).

# Stove Reporting

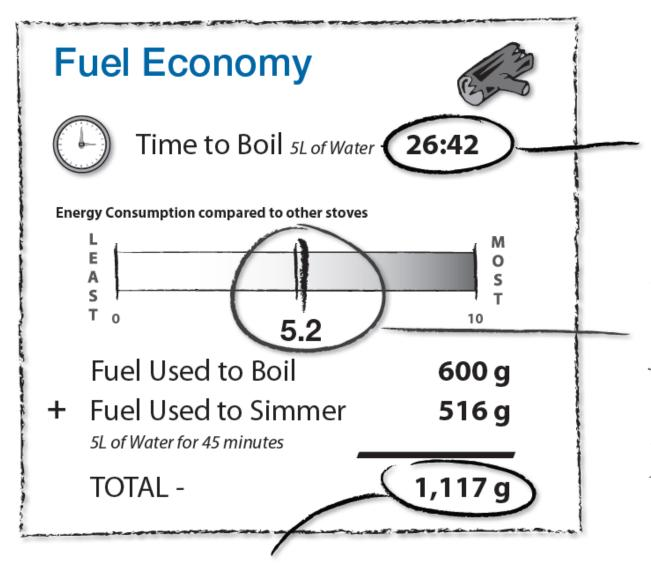
- Time to Boil
- Fuel/Energy used to boil and simmer 5L of water
- For measured carbon monoxide (CO) and particulate matter (PM), we report:
  - Emissions per task (mass per liter boiled and simmered)
  - Average IAP concentrations in kitchen (mass/volume)
- Safety
- Cost to purchase/build

# Strengths of Laboratory Results

- WBT results can be used for:
  - Designing cook stoves
  - Comparing performance of stoves under the same operating conditions
  - Screening stoves for field trials
- Fine-Tuning stove designs
- "Benchmarking" stove designs/setting performance targets
- Teaching us how to IMPROVE stove performance then cooks finish design process!
- Design Principles for Wood Burning Cookstoves:
  - http://pciaonline.org/design-principles

# Limitations of Laboratory Results

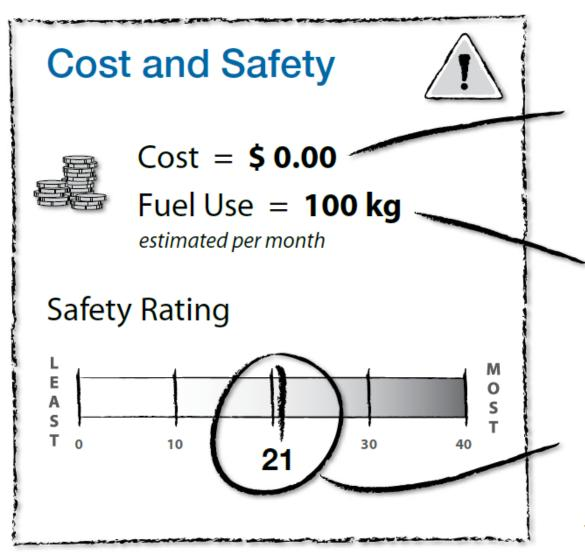
- Results are specific to the standard testing conditions
  - does not predict how stove will perform in-field
    - Stoves must be carefully tended
    - Different cooking needs & techniques will yield different results
    - Still, excellent for side-by-side comparison
    - If a stove does not work in the lab, it will not get any better in the field!
- Griddle stoves can boil water, but it is not their primary purpose.



Total amount of fuel used to bring 5L of water to a rolling boil and then to simmer the water for 45 minutes. The fuel is weighed before and after each test phase to determine the amount of fuel used for each task.

Time to Boil 5 L of water (expressed in minutes:seconds). The total time is an average of the cold and hot start phases of the Water Boiling Test.


Energy Consumption rating is how much energy is used to complete a cooking task. Different fuels can be compared on the basis of energy used. A rating of 1 would mean the stove used less energy compared to a stove that received a higher rating.



The **Cost** of buying or building the stove is shown in U.S. dollars.

Fuel Use is the amount of fuel used to bring 5 L of water to a rolling boil and simmer it for 45 minutes twice a day for one month (30 days). This number can be used to compare the monthly costs of operating the stoves based on local fuel costs.

The Safety Rating is determined by evaluating the stove in multiple categories such as the likelihood of tipping, burns, fire spreading and sharp edges on a scale of zero to 40 points. Appendix B includes the detailed safety evaluation methods.



The Carbon Monoxide (CO) and Particulate Matter (PM) ratings show the average relation between stoves based on pollution-level data collected from the test kitchen. The CO and PM averages are based on three tests done in the test kitchen. Percentages were calculated relative to an open fire.

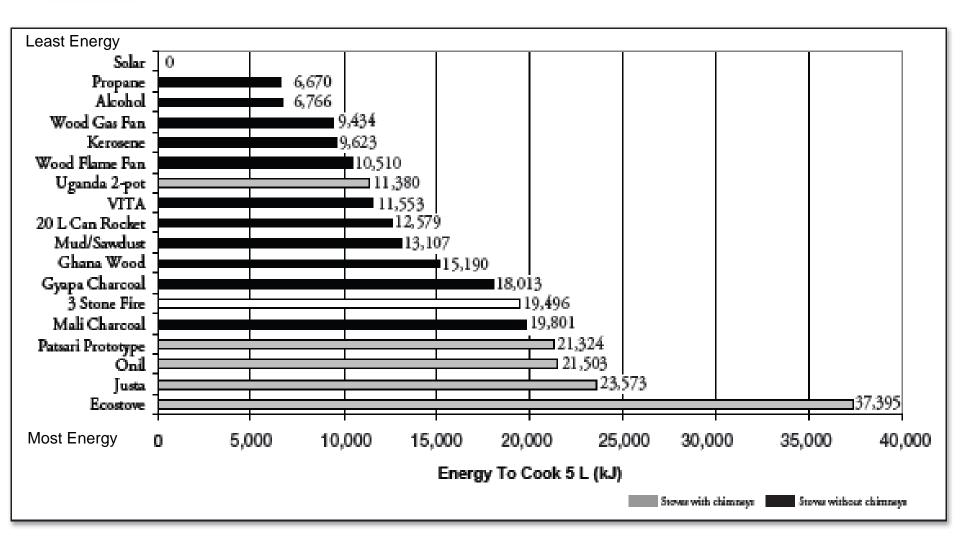
# **Polling Question**

How have you used your stove testing results?

- To improve the overall performance of your stove
- To guide the design of future cook stoves
- To compare the performance of stoves under the same operating conditions
- To benchmark stoves before field trials

#### 3. Energy to Cook

#### Boil and Simmer 5 L of water for 45 minutes



### **Energy Use**

#### **Energy Use**

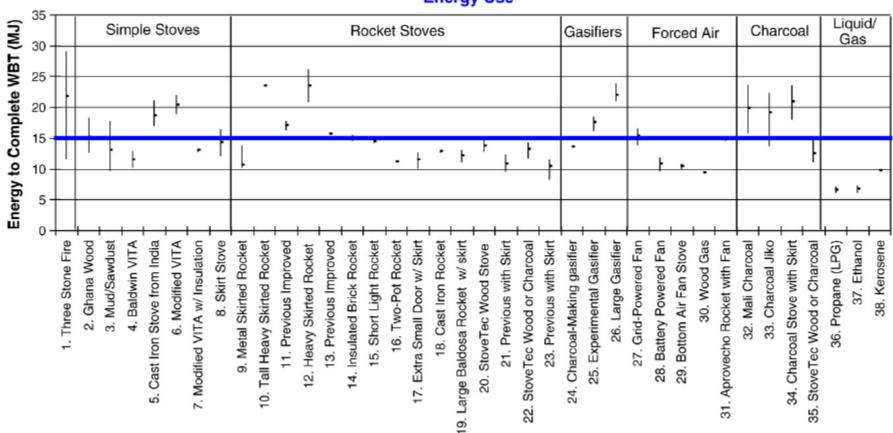


Fig. 3. Energy Use for Stoves without Chimneys to Complete the WBT (Mega Joules). Suggested Fuel (Energy) Use Benchmark: The improved cook stove should use less than 15 MJ of energy to complete the 5-1 WBT.

### **CO** Emissions

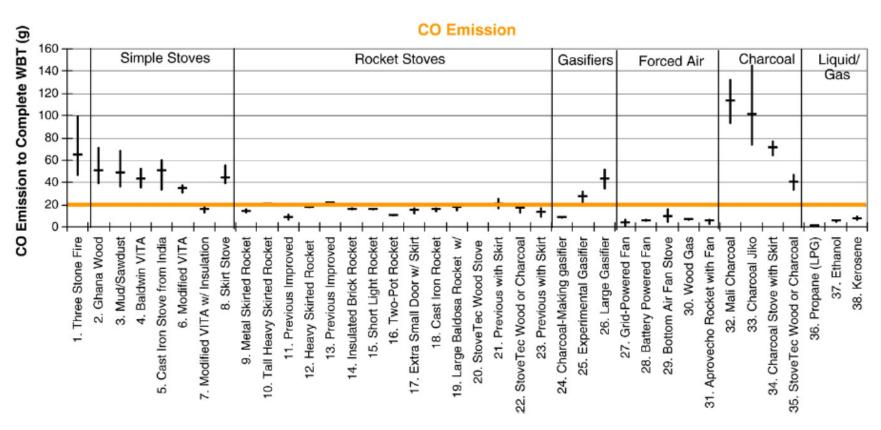


Fig. 4. Carbon Monoxide Emissions to Complete WBT (grams). Suggested Carbon Monoxide Emission Benchmark: The improved cook stove should emit less than 20 grams of carbon monoxide to complete the 5-I WBT.

### **PM Emissions**

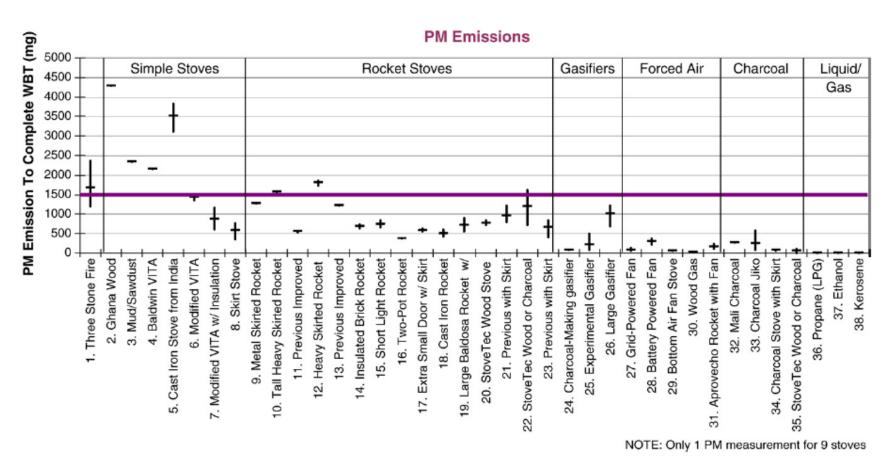
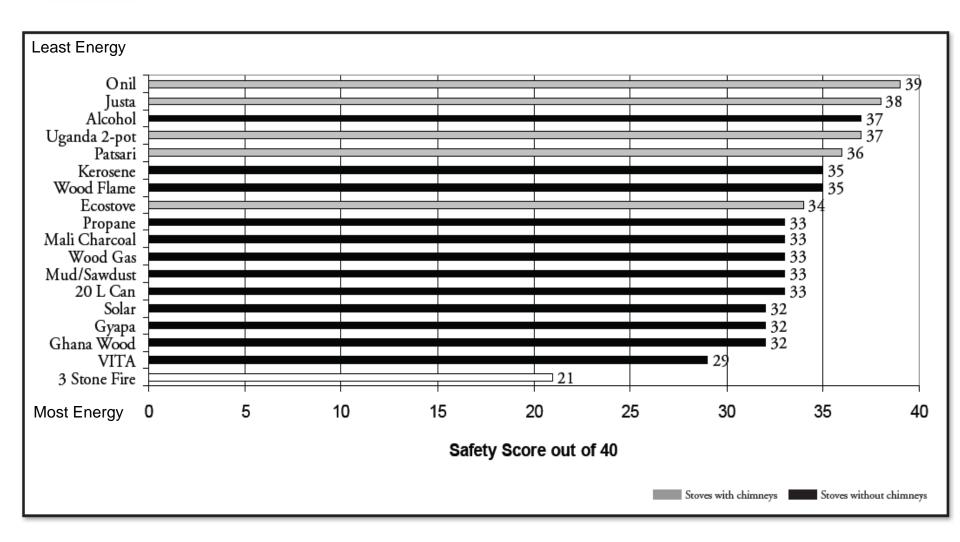


Fig. 5. Particulate Matter Emissions to Complete WBT (milligrams). Suggested Particulate Matter Emission Benchmark: The improved cook stove should use emit less than 1500 mg of particulate matter to complete the 5-I WBT.

#### 6. Safety Ratings

#### **Evaluated on 10 criteria (see Appendix)**



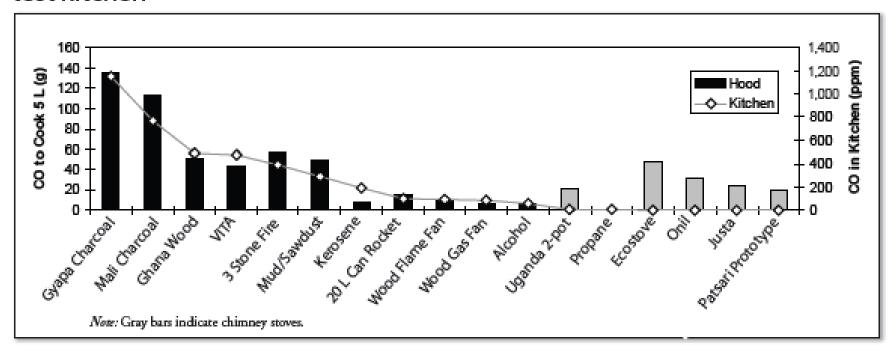
## Learning from Improved Stoves

Why do some wood stoves boil water faster?	59
Why do some wood stoves use less fuel?	61
Why do some stoves emit less carbon monoxide?	62
Which wood-burning stoves produce less particulate matter?	63
What was the average firepower and turn-down ratio?	
What is the effect of adding a chimney to a wood-burning cook stove?	
How does ventilation affect pollution in a kitchen?	
How do fans improve wood-burning cook stoves?	
How do wood- and charcoal-burning stoves compare?	72
How does a retained-heat cooker help when cooking?	74
What is efficiency?	76
Does increasing heat transfer efficiency have to decrease combustion efficiency?	78
Do carbon monoxide levels predict particulate matter levels?	80
How do hydrocarbon emissions compare?	82
How does emission testing with a hood or in a test kitchen compare?	83
What is an "improved" cook stove?	85
How can wood-burning stoves be improved?	88

## Study Results – Key Findings

#### Comparison between hood and kitchen results

Figure 47 - CO to cook 5 L under emissions hood and average CO Level in test kitchen



## Study Results – Key Findings

#### Effect of adding a chimney

#### Figure 14- Comparison of nonchimney and chimney stoves

	Average No Chimney	Average Chimney
Time to Boil	19 min	33 min
Fuel to Cook	870 g	1,400 g
CO in Kitchen	340 ppm	3 ppm
PM in Kitchen	18,000 μ/m³	280 μ/m³

#### **Energy Use for Stoves with Chimney**

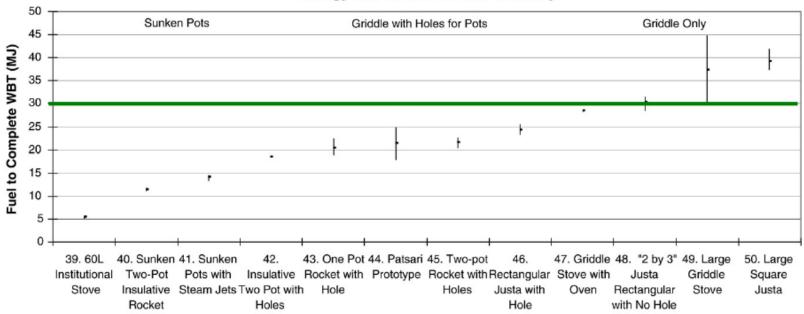
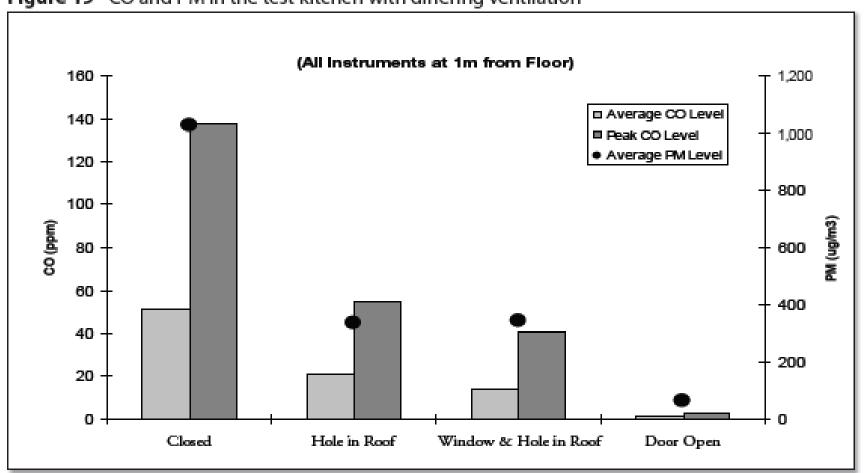


Fig. 6. Energy Use to Complete WBT for Chimney Stoves (Mega Joules). Suggested Fuel (Energy) Use Benchmark for Stoves with Chimney: The improved cook stove with chimney should use less than 30 MJ of to complete the 5-I WBT. Wood burning stoves with chimneys are exempt from the emissions standards for non-chimney stoves if the chimney stove does not allow more than an average of 50 parts per million of carbon monoxide to pollute the air anywhere within 30 cm of the stove.

## Study Results – Key Findings

#### Effects of ventilation on emission levels in a test kitchen

Figure 19 - CO and PM in the test kitchen with differing ventilation



### Study Challenges

- First biggest challenge was enabling the emissions instruments to run and compute properly
  - After a great deal of effort and assistance from Dr. Tami Bond, we used lessons learned to develop the Portable Emissions Measurement System (PEMS) to allow labs around the world to have the same essential testing capability for less cost and effort
- Second challenge was significant results:
   Learning how to operate stoves optimally

#### Conclusions: What works best?

- Functional Chimneys
- Providing an insulated space above the fire for mixing of flame, gases and smoke
- Forcing hot gases against much of the pot
- Adding forced-air/fans

### Conclusions: Stove Design and Performance

- Categories of stoves perform differently
- Stoves in categories are better and worse
- Design Principles improve stoves in all categories
- Emission hood allows improvement in all categories

### Improving Testing Methods: Recommendations

- Using the WBT and CCT together will help us improve study methods.
- Results compare very well with tests at other labs:
  - Saw good agreement with the same stoves tested by Jim Jetter at the EPA Lab:
    - Jim's PCIA Webinar: <a href="http://pciaonline.org/proceedings/webinar-epa-lab-test-results-household-cook-stoves">http://pciaonline.org/proceedings/webinar-epa-lab-test-results-household-cook-stoves</a>
    - Jim's Article: Solid-Fuel household cook stoves: Characterization of Performance and Emissions, Biomass and Bioenergy 33 (2009)
  - Also good agreement with several other labs on single stove tests

### Moving Forward: Recommendations

- Easy to use, accurate emissions testing equipment is essential
- The WBT/CCT combination seems vital to understanding, developing, and benchmarking improved stoves
- The flow of information should penetrate the project from 'top to bottom'
- Any testing is much better than no testing, and is essential before manufacturing

### Considerations...

- "You don't get what you expect -- You get what you inspect" – Dr. Kirk Smith
- There are currently some good stove designs that come close to or meet the goals of reduced fuel use, reduced emissions, cleaner indoor air, and improved safety... and with more testing and development further improvements can be made
- The iterative design approach under the emissions hood (WBT) directly coupled to consumer requirements (CCT) results in successful stoves

### Question and Answer

Please use your Question and Answer pane to type your questions for Dean and Nordica.

Any questions that are not answered during this time will be answered in the Question and Answer document that will be posted to <a href="http://www.pciaonline.org/proceedings">http://www.pciaonline.org/proceedings</a>.

#### What You Can Do

- Download the stove test reports and resources from the PCIA website.
- Initiate stove testing of your stove.
- Share the 2011 results of your household energy/health program with PCIA.
- Contact your regional testing center.
- Become involved in standards development.
- Look for opportunities to apply for field testing.
- Incorporate new information into your existing stove testing efforts.
- Participate in the March 13th stove testing webinar.
- Look for information on EPA's 3<sup>rd</sup> round of laboratory stove testing (starting this month).

### Regional Stove Testing Centers

- Aprovecho Research Center United States
- Asia Regional Cookstove Program (ARECOP) Indonesia
- <u>Centre for Research in Energy and Energy Conservation (CREEC)/Makerere</u>
   <u>University</u> Uganda
- China Agricultural University Energy Engineering and Low Carbon Technology
   Lab (EELC)/Renewable Resources Lab (RRL) China
- Colorado State University Engines and Energy Conversion Lab United States
- **GERES** Cambodia
- Prakti Design Lab India
- GIZ Bolivia Bolivia
- <u>Prakti Design Lab</u> India
- **SENCICO** Peru
- Sustainable Energy Technology And Research Centre (SeTAR) South Africa
- Zamorano University Honduras

## Advancing Standards

# PCIA / Alliance First ISO International Workshop on Clean and Efficient Cookstoves

- PCIA and the Global Alliance for Clean Cookstoves are jointly organizing the first ISO International Workshop on the topic February 28-29, 2012 in Amsterdam, Netherlands.
- Participation is encouraged from all stakeholder categories, including stove manufacturers, implementers, researchers, academics, stove testers, and other cook stove community members. A limited number of travel scholarships will be available.
- http://pciaonline.org/ISO-International-Workshop

### Save-The-Date

Upcoming Webinar titled "Results of Controlled Cooking Tests in Rwanda, Laos and Bangladesh"

- March 13, 2012
- 11:00am to 12:30pm EST

More information to follow.

### Webinar Follow-Up

#### Please let us know...

- What surprises you the most about what you heard from the laboratory results?
- What new information did you learn about the benefits of laboratory stove testing?
- Why did you choose to participate in this webinar?
- What other topics would you like to see presented?

#### Following the webinar ...

 The presentation and answers to your questions from today will be posted to <a href="http://www.pciaonline.org">http://www.pciaonline.org</a>